

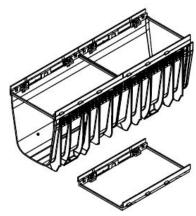
Number

# 300-C HD Channel

Series

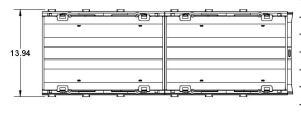
## CPS300HD

Trench Drain Channel with DI Frame Pro Plus 300

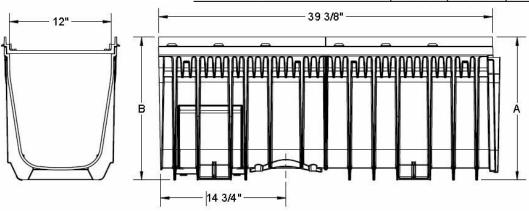


152433 DUCTILE IRON FRAME ONLY

#### **300-C HD Channel And Frame**



CHANNEL NUMBER + 152443P	DIM "A"	DIM "B"	WEIGHT (LBS)
300C	16.7	16.7	42.0
300C01	18.0	18.2	46.6
300C02	18.2	18.4	46.8
300C03	18.4	18.6	47.0
300C04	18.6	18.8	47.1
300C05	19.0	19.2	47.3
300C05N	19.2	19.2	47.4
300C06	19.2	19.4	47.5
300C07	19.4	19.6	47.7
300C08	19.6	19.8	47.9
300C09	19.8	20.0	48.0
300C10	20.0	20.2	48.2
300C11	20.2	20.4	51.3
300C12	20.4	20.6	51.5
300C13	20.6	20.8	51.7
300C14	20.8	21.0	51.8
300C15	21.0	21.2	52.0
300C15N	21.2	21.2	52.1
300C16	21.2	21.4	52.2
300C17	21.4	21.6	52.4
300C18	21.6	21.8	52.6
300C19	21.8	22.0	52.7
300C20	22.0	22.2	52.9



### Manufacturer



## **Specification**

MEA 300C SERIES CHANNELS WITH DUCTILE IRON RAIL SHALL BE 39.4" LONG WITH 12" INTERNAL WIDTH. CHANNEL SECTIONS SHALL BE MADE OF SMC/GRP (SHEET MOLDING COMPOUND/GLASS REINFORCED POLYESTER) MATERIAL AND AVAILABLE WITH AND WITHOUT SLOPE. CHANNEL SUPPORT BRACKETS CAPABLE OF ACCEPTING RE-BAR, END OUTLETS, BOTTOM OUTLETS, ENDCAPS, AND CORNER/T CONNECTORS SHALL BE AVAILABLE. GRATE OPTIONS FOR LOADING CLASSES A-E WITH PRESSURE OR LOCKING BOLT SECURING DEVICES, SUPPLIED BY TRENCH DRAIN SUPPLY.

DISCLAIMER - The customer and the customer's architects, engineers, consultants, and other professionals are completely responsible for the selection installation and maintenance of any product purchased from Trench Drain Supply and/or its manufacturers. TRENCH DRAIN SUPPLY MAKES NO WARRANTY, EXPRESS OR IMPLIED, AS TO THE SUITABILITY, DESIGN, MERCHANTIBILITY, OR FITNESS OF THE PRODUCT FOR CUSTOMERS APPLICATION. The drawing and information provided remain the property and copyright of the manufacturer listed. The manufacturer reserves the right to modify specification without notice.